Financial Statements,
Federal Awards in Accordance
with the Uniform Guidance
and Independent Auditor's Reports

June 30, 2020



<u>Index</u>

	Page
Independent Auditor's Report	2
Financial Statements	
Statement of Financial Position	4
Supplementary Information	
Independent Auditor's Report on Internal Control over Financial Reporting and on Compliance and Other Matters Based on an Audit of Financial	

Independent Auditor's Report on Compliance for Each Major Federal Program and

Statement of Financial Position June 30, 2020 (With Comparative Totals for 2019)

<u>Assets</u>

	2020			2019	
Current assets					
Cash	\$	20,262,532	\$	9,930,462	
Restricted cash	Ψ	350,000	Ψ	350,000	
		•		•	
Grants and other receivables		3,260,597		2,239,916	
Prepaid expenses and other assets		84,515		1,013,081	
Due from related party		-		1,411,160	
Due from other school		-		18,456	
Due from NYC Department of Education		57,786		51,899	
Total current assets		24,015,430		15,014,974	
Non-aument accepts					
Non-current assets		0.000.000		4 000 000	
Construction in process		2,299,000		1,939,280	
Property and equipment, net		7,654,704		7,032,421	
Lease acquisition costs, net		4,544,925		4,771,338	
Total non-current assets		14,498,629		13,743,039	
			_		
Total assets	<u>\$</u>	38,514,059	\$	28,758,013	

•	
!X	

Statement of Activities and Changes in Net Assets Year Ended June 30, 2020 (With Comparative Totals for 2019)

	Without donor restriction	With donor restriction	2020	2019
Change in unrestricted net assets Operating revenue				
State and local per pupil	A 407.044.000	•	A 407.044.000	A 404.057.000
operating revenue	\$ 137,211,220	\$ -	\$ 137,211,220	\$ 124,957,023
Federal, state and local grants	6,511,362	-	6,511,362	6,162,849
Special education revenue	16,276,752		16,276,752	15,331,739
Total operating revenue	159,999,334		159,999,334	146,451,611
Expenses				
Program services	132,443,931	_	132,443,931	125,707,076
General and administrative	17,440,268	_	17,440,268	16,775,664
Fundraising	5,000	_	5,000	5,000
1 dildiding	0,000		0,000	0,000
Total expenses	149,889,199		149,889,199	142,487,740
Surplus on school operations				
from government funding	10,110,135		10,110,135	3,963,871
Support and other revenue				
Contributions	209,108	500	209,608	328,429
In-kind contributions	432,842	-	432,842	589,890
Interest income	20,218	-	20,218	, -
Other revenue	57,013		57,013	84,777
Total support and other revenue	719,181	500	719,681	1,003,096
Total support and other revenue	719,101	300	719,001	1,003,090
Change in net assets	10,829,316	500	10,829,816	4,966,967
Net assets, beginning	20,288,690		20,288,690	15,321,723
Net assets, end	\$ 31,118,006	\$ 500	\$ 31,118,506	\$ 20,288,690

	_		
 	_	 	

Notes to Financial Statements June 30, 2020

Net assets with donor restrictions are subject to donor- (or certain grantor-) imposed restrictions which are temporary in nature, such as those that will be met by the passage of time or other events specified by the donor. Other donor-imposed restrictions are perpetual in nature, where the donor stipulates that resources be maintained in perpetuity.

Statement of cash flows

For purposes of reporting cash flows, the School considers all highly liquid debt instruments purchased with an original maturity of three months or less to be cash equivalents. There were no cash equivalents at June 30, 2020.

Cash and cash equivalents

The following table provides a reconciliation of cash and restricted cash reported within the statements of financial position that sum to the total of the same such amount shown in the statement of cash flows:

	2020		 2019
Cash Restricted cash	\$	20,262,532 350,000	\$ 9,930,462 350,000
Total	\$	20,612,532	\$ 10,280,462

Restricted cash

The School has designated \$350,000 to be set aside for contingency purposes as required by the Board of Trustees of the State University of New York.

Grants and other receivables

Grants receivable represent amounts owed to the School for federal or state funding. Grants receivable that are expected to be collected within one year, and recorded at net realizable value, are \$3,260,597 at June 30, 2020. The School has determined that no allowance for uncollectible accounts for receivables is necessary as of June 30, 2020. Such estimate is based on management's assessments of the creditworthiness of its donors, the aging of its receivables as well as current economic conditions and historical information.

Revenue recognition

The School reports unconditional promises to give as revenue when the promise is received. Conditional promises to give are recognized as revenue when the condition is met. Grants and contributions received are recorded as with or without donor restrictions depending on the existence and/or nature of any donor restrictions. When a restriction expires (that is, when a stipulated time restriction ends or purpose restriction is accomplished), net assets with donor restrictions are reclassified to net assets without donor restrictions and reported in the statements of activities as net assets released from restrictions. Donor

Notes to Financial Statements June 30, 2020

Notes to Financial Statements June 30, 2020

These financial assets are not subject to any grantor or contractual restrictions. The School supports its general operations primarily with Federal and State grants, which are recognized as purpose restrictions are met. The balances due to the NYC Department of Education and NYS Education Department represent advances received that are due back to the State based on the fiscal year reconciliation and do not represent operating expenses.

Note 5 - Concentrations

The School received approximately 86%

Notes to Financial Statements June 30, 2020

Note 11 - Loans payable

Loans payable to Charter School Growth Fund bear interest at 1% and 3%. The 1% loans are start-up loans and no payments of principal or interest are required until maturity. The 3% loans are improvement loans and require annual payments of principal and interest. Loans mature through June 30, 2024. The outstanding balance due to Charter School Growth Fund at June 30, 2020 was \$1,395,578 including accrued interest of \$40,910. Interest expense of \$19,325 is included in interest expense on the statement of functional expenses.

Loan payable to Peak Demand Energy is non-interest bearing loan. The loan was established to pay for lighting costs related to school renovations. The loan is paid through monthly payments equal to the cost savings, quantified by the reduction in energy usage each month, which is approximately \$2,000 per month until the loan is paid in full in July 2024. The outstanding balance due to Peak Demand Energy at June 30, 2020 was \$106,881.

The scheduled principal payments for the next five years are as follows:

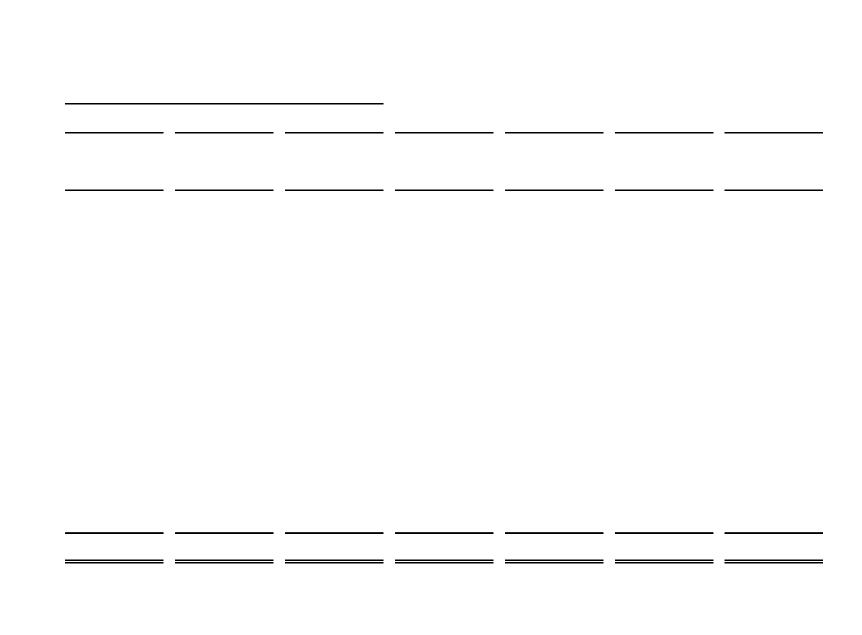
	\$ 753,334
	253,334
	426,000
2024	26,000
	2,881


Subtotal

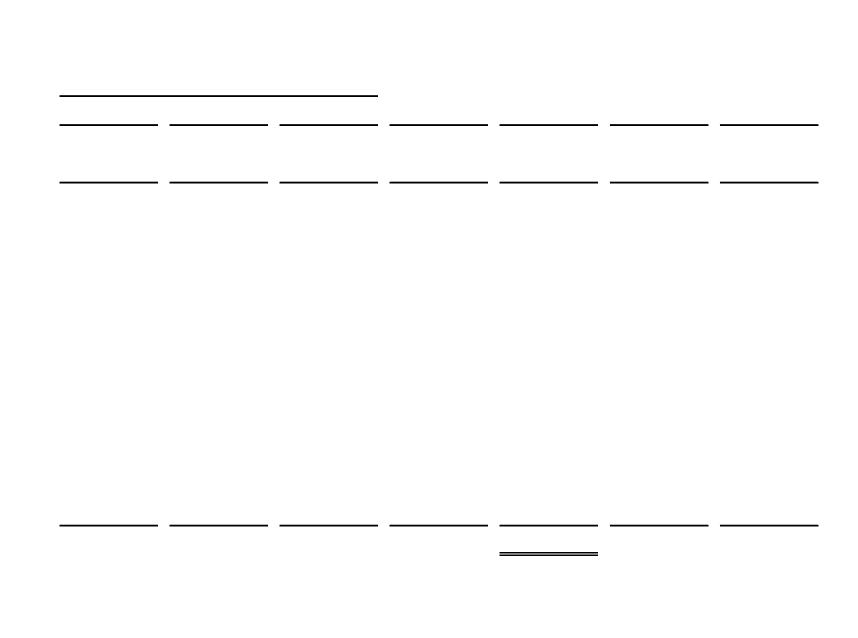
Note 12 -











Supplemental Schedule of Functional Expenses - Bushwick Year Ended June 30, 2020

Supplemental Schedule of Functional Expenses - Crown Heights Year Ended June 30, 2020

	Program services							
	Regular education	Special education	Total program services	General and administrative	Fundraising	2020 Total	2019 Total	
Personnel services costs Administrative staff personnel Instructional personnel	\$ - 10,684,860	\$ - 1,463,929	\$ - 12,148,789	\$ 1,935,709 -	\$ -	\$ 1,935,709 12,148,789	\$ 1,769,050 11,822,618	
Total personnel services costs	10,684,860	1,463,929	12,148,789	1,935,709	-	14,084,498	13,591,668	
Fringe benefits and payroll taxes Retirement Management company fees	1,832,362 125,273 2,271,609	251,051 17,164 256,775	2,083,413 142,437 2,528,384	331,958 22,695 133,182	- - 2,070	2,415,371 165,132 2,663,636	2,416,744 184,975 2,639,880	
Accounting/audit services Other purchased/professional/	-	-	-	20,348	-	20,348	19,826	
consulting services	-	25,765	25,765	14,636	-	40,401	76,885	
Repairs and maintenance	52,386	7,177	59,563	9,490	-	69,053	74,047	
Insurance	85,598	11,728	97,326	15,507	-	112,833	107,029	
Utilities	772,615	105,856	878,471	139,970	-	1,018,441	1,048,509	
Supplies/materials	328,937	45,068	374,005	-	-	374,005	418,084	
Equipment/furnishings	56,131	7,690	63,821	10,169	-	73,990	73,682	
Staff development	139,336	19,091	158,427	9,281	-	167,708	252,211	
Marketing/recruitment	12,753	1,747	14,500	-	-	14,500	17,347	
Technology	452,967	62,061	515,028	17,852	-	532,880	564,989	
Food service	28,409	3,892	32,301	-	-	32,301	25,831	
Student services	352,382	48,280	400,662	-	-	400,662	538,376	
Office expense	267,241	36,615	303,856	99,298	-	403,154	489,098	
Depreciation and amortization	77,105	10,564	87,669	21,917	-	109,586	148,223	
Other	74,053	10,146	84,199	18,143	-	102,342	100,100	
Parental activities	11,105	1,522	12,627			12,627	26,278	
Total expenses	\$ 17,625,122	\$ 2,386,121	\$ 20,011,243	\$ 2,800,155	\$ 2,070	\$ 22,813,468	\$ 22,813,782	

Supplemental Schedule of Functional Expenses - East New York Year Ended June 30, 2020

	Program services							
	Regular education	Special education	Total program services	General and administrative	Fundraising	2020 Total	2019 Total	
Personnel services costs Administrative staff personnel Instructional personnel	\$ - 10,039,849	\$ - 1,375,555	\$ - 11,415,404	\$ 1,562,280 -	\$ - -	\$ 1,562,280 11,415,404	\$ 1,385,319 10,552,470	
Total personnel services costs	10,039,849	1,375,555	11,415,404	1,562,280	-	12,977,684	11,937,789	
Fringe benefits and payroll taxes Retirement Management company fees Accounting/audit services	1,712,799 153,358 2,017,450	234,670 21,012 227,959	1,947,469 174,370 2,245,409	266,525 23,864 118,236 20,348	- - 1,075 -	2,213,994 198,234 2,364,720 20,348	2,084,206 212,707 2,226,612 19,826	
Other purchased/professional/ consulting services Repairs and maintenance Insurance	929 54,694 40,547	97,450 7,494 5,555	98,379 62,188 46,102	11,720 8,511 6,309	- - -	110,099 70,699 52,411	203,996 31,669 51,168	
Utilities Supplies/materials Equipment/furnishings	19,100 410,336 52,942	2,617 56,220 7,254	21,717 466,556 60,196	2,972 - 8,238	- - -	24,689 466,556 68,434	19,097 441,130 55,652	
Staff development Marketing/recruitment Technology	114,809 6,246 443,449	15,729 856 60,759	130,538 7,102 504,208	7,976 - 21,830	- - -	138,514 7,102 526,038	202,109 17,878 436,952	
Food service Student services Office expense Depreciation and amortization	217,833 237,814 280,131 293,537	29,845 32,583 38,380 40,217	247,678 270,397 318,511 333,754	- - 88,614 83,439		247,678 270,397 407,125 417,193	214,289 363,081 385,325 458,018	
Other Parental activities Interest expense	75,491 6,040	10,344 827 	85,835 6,867	18,606 - 3,550	- - -	104,441 6,867 	108,146 10,418 5,550	
Total expenses	\$ 16,177,354	\$ 2,265,326	\$ 18,442,680	\$ 2,253,018	\$ 1,075	\$ 20,696,773	\$ 19,485,618	

Supplemental Schedule of Functional Expenses - Endeavor Year Ended June 30, 2020

	Regular education	Special education	Total program services	General and administrative	Fundraising	2020 Total	2019 Total
Personnel services costs Administrative staff personnel Instructional personnel	\$ - 6,546,051	\$ - 896,871	\$ - 7,442,922	\$ 1,041,317 -	\$ -	\$ 1,041,317 7,442,922	\$ 1,006,081 7,576,755
Total personnel services costs	6,546,051	896,871	7,442,922	1,041,317	-	8,484,239	8,582,836
Fringe benefits and payroll taxes Retirement Management company fees Accounting/audit services Other purchased/professional/ consulting services Repairs and maintenance Insurance Utilities Supplies/materials Equipment/furnishings Staff development Marketing/recruitment Technology	1,106,171 98,063 1,510,417 - 76,093 433,119 71,200 147,015 192,467 19,516 80,628 870 332,664	151,556 13,436 170,772 - 126,358 59,342 9,755 20,142 26,370 2,674 11,047 119 45,579	1,257,727 111,499 1,681,189 - 202,451 492,461 80,955 167,157 218,837 22,190 91,675 989 378,243	175,965 15,600 88,575 13,565 19,822 68,899 11,326 23,387 - 3,105 8,376 - 8,304	- 1,728 - - - - - - - - -	1,433,692 127,099 1,771,492 13,565 222,273 561,360 92,281 190,544 218,837 25,295 100,051 989 386,547	1,502,675 153,949 1,688,421 13,218 251,480 651,836 80,598 268,943 306,547 19,527 117,541 5,205 280,774
Food service Student services Office expense	414,311 74,117 153,686	56,765 10,155 21,057	471,076 84,272 174,743		-	471,076 84,272	632,869 185,878

Supplemental Schedule of Functional Expenses - Linden Year Ended June 30, 2020

	Regular education	Special education	To	otal program services	 eneral and ninistrative	Fundraising	2	2020 Total	:	2019 Total
Personnel services costs Administrative staff personnel Instructional personnel	\$ - 4,771,508	\$ - 653,743	\$	- 5,425,251	\$ 862,947 -	\$ - -	\$	862,947 5,425,251	\$	854,831 4,684,644
Total personnel services costs	4,771,508	653,743		5,425,251	862,947	-		6,288,198		5,539,475
Fringe benefits and payroll taxes Retirement Management company fees	836,674 48,003 1,193,318	114,632 6,577		951,306 54,580	151,316 8,682	- -		1,102,622 63,262		939,192 77,234

Supplemental Schedule of Functional Expenses - North Brooklyn Year Ended June 30, 2020

Regular Special Total program General and education services administrative Fundraising

Supplemental Schedule of Functional Expenses - Voyager Year Ended June 30, 2020

	Regular education	Special education	Total program services	General and administrative	Fundraising	2020 Total	2019 Total
Personnel services costs Administrative staff personnel Instructional personnel	\$ - 3,026,531	\$ - 414,664	\$ - 3,441,195	\$ 705,108 -	\$ - -	\$ 705,108 3,441,195	\$ 673,177 2,691,560
Total personnel services costs	3,026,531	414,664	3,441,195	705,108	-	4,146,303	
Fringe benefits and payroll taxes Retirement	502,103 23,670	68,793 3,243	570,896 26,913	116,978 5,515	-	687,874 32,428	580,



Independent Auditor's Report on Internal Control over Financial Reporting and on Compliance and Other Matters Based on an Audit of Financial Statements Performed in Accordance with Government Auditing Standards

To the Board of Trustees
Achievement First Brooklyn Charter Schools

We have audited, in accordance with the auditing standards generally accepted in the United States of America and the standards applicable to financial audits contained in *Government Auditing Standards* issued by the Comptroller General of the United States, the financial statements of Achievement First Brooklyn Charter Schools (a nonprofit organization), which comprise the statement of financial position as of June 30, 2020, and the related statements of activities and changes in net assets, functional expenses and cash flows for the year then ended, and the related notes to the financial statements, and have issued our report thereon dated November 2, 2020.

Internal Control over Financial Reporting

In planning and performing our audit of the financial statements, we considered Achievement First Brooklyn Charter Schools' internal control over financial reporting ("internal control") as a basis for designing audit procedures that are appropriate in the circumstances for the purpose of expressing our opinion on the financial statements, but not for the purpose of expressing an opinion on the effectiveness of Achievement First Brooklyn Charter Schools' internal control. Accordingly, we do not express an opinion on the effectiveness of Achievement First Brooklyn Charter Schools' internal control.

A deficiency in internal control exists when the design or operation of a control does not allow management or employees, in the normal course of performing their assigned functions, to prevent, or detect and correct, misstatements on a timely basis. A material weakness is a deficiency, or a combination of deficiencies, in internal control such that there is a reasonable possibility that a material misstatement of the entity's financial statements will not be prevented, or detected and corrected on a timely basis. A significant deficiency is a deficiency, or a combination of deficiencies, in internal control that is less severe than a material weakness, yet important enough to merit attention by those charged with governance.

Our consideration of internal control was for the limited purpose described in the first paragraph of this section and was not designed to identify all deficiencies in internal control that might be material weaknesses or significant deficiencies. Given these limitations, during our audit we did not identify any deficiencies in internal control that we consider to be material weaknesses. However, material weaknesses may exist that have not been identified.

Compliance and Other Matters

As part of obtaining reasonable assurance about whether Achievement First Brooklyn Charter Schools' financial statements are free from material misstatement, we performed tests of its compliance with certain provisions of laws, regulations, contracts and grant agreements, noncompliance with which could have a direct and material effect on the financial statements. However, providing an opinion on compliance with those provisions was not an objective of our audit and, accordingly, we do not express such an opinion. The results of our tests disclosed no instances of noncompliance or other matters that are required to be reported under *Government Auditing Standards*.

We noted certain matters that we reported to management of Achievement First Brooklyn Charter Schools in a separate letter dated November 2, 2020.



Purpose of this Report

The purpose of this report is solely to describe the scope of our testing of internal control and compliance and the results of that testing, and not to provide an opinion on the effectiveness of the entity's internal control or on compliance. This report is an integral part of an audit performed in accordance with *Government Auditing Standards* in considering the entity's internal control and compliance. Accordingly, this communication is not suitable for any other purpose.

Hartford, Connecticut November 2, 2020.

_	

Schedule of Expenditures of Federal Awards Year Ended June 30, 2020

Federal grantor/pass- through grantor/ program or cluster title	Federal CFDA number	Pass-through entity identifying number	Passed through to subrecipients	Total federal expenditures
Passed through Achievement First, Inc. Charter Schools	84.282	Not applicable	-	877,351
Total U.S. Department of Education				5,850,672
U.S. Department of Agriculture Passed through New York State Education Department Child Nutrition Cluster National School Lunch Program (NSLP)	10.555	Not applicable	<u>-</u>	1,499,709
Total Child Nutrition Cluster			<u>-</u>	1,499,709
Total Expenditures of Federal Awards			<u>\$ -</u>	<u>\$ 7,350,381</u>

